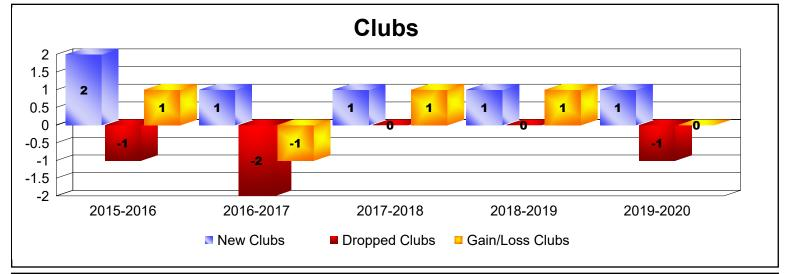
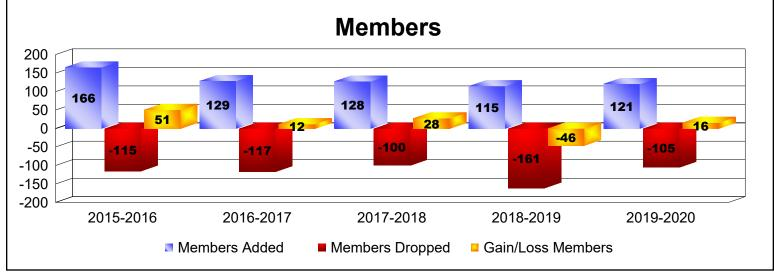
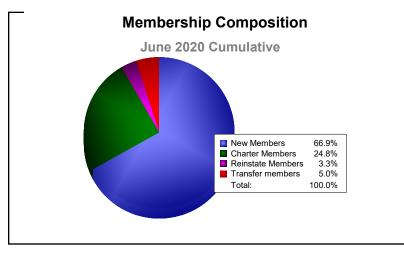
District 118 E

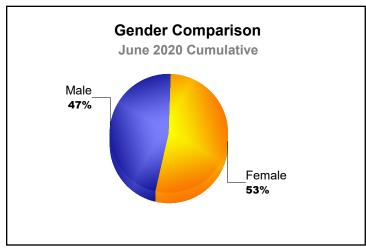
As of June 2020 Cumulative

| Year | New Clubs | Dropped Clubs | Gain/ Loss Clubs | New Members | Charter Members | Reinstate Members | Transfer Members | Total Member Added | Total Members Dropped | Gain/ Loss Members |
|-----------|--------------|------------------|------------------------|----------------|--------------------|----------------------|---------------------|--------------------------|-----------------------------|--------------------------|
| 2015-2016 | 2 | -1 | 1 | 99 | 56 | 8 | 3 | 166 | -115 | 51 |
| 2016-2017 | 1 | -2 | -1 | 91 | 31 | 0 | 7 | 129 | -117 | 12 |
| 2017-2018 | 1 | 0 | 1 | 92 | 31 | 0 | 5 | 128 | -100 | 28 |
| 2018-2019 | 1 | 0 | 1 | 79 | 28 | 3 | 5 | 115 | -161 | -46 |
| 2019-2020 | 1 | -1 | 0 | 81 | 30 | 4 | 6 | 121 | -105 | 16 |
| Average | 1 | -1 | 0 | 88 | 35 | 3 | 5 | 132 | -120 | 12 |









MBR0065 Page 1 of 1 7/7/2020 3:47:02AM